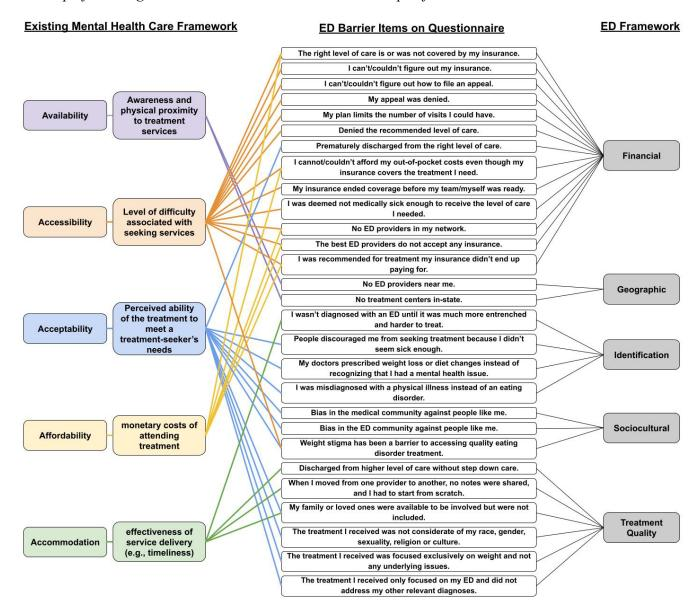
## Overlap of Existing Mental Health Framework on an ED Specific Framework.



## **Barriers to Eating Disorder Treatment**

Thank you!

Introduction to Survey: Thank you for choosing to spend \*5-10 minutes\* of your time to help us reduce barriers to treatment access for people with eating disorders!

A barrier to eating disorder treatment is an event, condition, or system that might prevent or hinder someone with an eating disorder from accessing the care they need.

This survey is designed by Project HEAL and the Eating Anxiety Treatment (EAT) Laboratory at the University of Louisville to assess current barriers to treatment that individuals with eating disorders experience. You may stop your participation in the survey at any time.

Please read the attached unsigned consent form by clicking on the document below before continuing to the survey. Thank you!

[Attachment: "BTA Unsigned Consent FINAL 9.16.20.pdf"]

Are you a robot?	Yes
-	No

How many of the images below contain one or more traffic lights? Please answer using multiple choice options provided below.



03/25/2023 12:48pm

Chose 1:	<ul> <li>Four images contain traffic lights</li> <li>Two images contain traffic lights</li> <li>None of the images contain traffic lights</li> <li>All of the images contain traffic lights</li> </ul>
Have you taken this survey before?	
How many times have you taken this survey before?	<ul> <li>1 time before</li> <li>2 times before</li> <li>3 times before</li> <li>4 or more times before</li> <li>Unsure</li> </ul>

projectredcap.org **REDCap**®

Are you experiencing a new barrier to accessing treatment since the previous time you took this survey?	<ul><li>Yes</li><li>No</li></ul>
The questions below will ask you about demographic informatio best of your ability. For any items that you wish not to disclose,	
What is your zip code?	
How would you describe the area you live in?	<ul><li>○ Urban (e.g., city)</li><li>○ Suburban (e.g., suburbs)</li><li>○ Rural (e.g., countryside)</li></ul>
What is your current age?	
What sex were you assigned at birth?	<ul><li>○ Male</li><li>○ Female</li><li>○ Intersex</li></ul>
What is your gender? To clarify, "cisgender" means that your gender identity MATCHES the gender you were assigned at birth, and "transgender" means that your gender identity does not match the gender you were assigned at birth.	<ul> <li>○ Cisgender Man</li> <li>○ Cisgender Woman</li> <li>○ Transgender Man</li> <li>○ Transgender Woman</li> <li>○ Gender non-binary</li> <li>○ Prefer not to disclose</li> </ul>
What is your current sexual orientation?	<ul><li>○ Heterosexual</li><li>○ Gay or Lesbian</li><li>○ Bisexual</li><li>○ Pansexual</li><li>○ Asexual</li><li>○ Not Listed</li></ul>
If you selected "not listed" sexual orientation, how would you describe your sexual orientation?	
What is your current marital status as you would report for your taxes?	<ul><li>○ Married</li><li>○ Single</li></ul>
Please select your ethnicity.	<ul> <li>☐ American Indian or Alaskan Native</li> <li>☐ Asian or South Asian</li> <li>☐ Black or African American</li> <li>☐ Caucasian or White</li> <li>☐ Native Hawaiian or Pacific Islander</li> <li>☐ Hispanic</li> <li>☐ Not Listed</li> </ul>
If you selected "not listed" for your ethnicity, how would you describe your ethnicity?	
Have you ever, or do you currently serve in the military?	<ul> <li>I currently serve in the military.</li> <li>I don't currently serve in the military but have in the past.</li> <li>I have never served in the military.</li> </ul>

Do you have any disabilities that you would like to report? If so, please describe your current ability status.	
What is your current employment status?	<ul> <li>Currently employed, part-time</li> <li>Currently employed, full-time</li> <li>Currently unemployed</li> <li>Student</li> <li>Retired</li> <li>Other</li> </ul>
What is the highest level of education that you have obtained?	<ul> <li>Some high school; have not graduated</li> <li>Completed high school with a degree</li> <li>Some college</li> <li>Associate's Degree (2+ years)</li> <li>Bachelor's Degree (4+ years)</li> <li>Master's Degree</li> <li>Professional Degree (e.g., Ph.D., M.D., J.D.)</li> </ul>
How would you describe your current annual household income?  If you live with anyone (spouse, parent, etc.) who supports you at all financially, please include their income. If you live with roommates who do not support you financially, you do not need to include their income.	\$0-\$10,000 \$10,001-\$20,000 \$20,001-\$30,000 \$30,001-\$40,000 \$40,001-\$50,000 \$50,001-\$60,000 \$60,001-\$70,000 \$70,001-\$80,000 \$80,001-\$90,000 \$90,001-\$100,000 \$100,001-\$150,000 \$150,001-\$200,000 Greater than \$200,000 Prefer not to disclose
How many individuals live in your household, including yourself?	<ul> <li>○ 1</li> <li>○ 2</li> <li>○ 3</li> <li>○ 4</li> <li>○ 5</li> <li>○ 6</li> <li>○ 7</li> <li>○ 8</li> <li>○ 9 or more</li> </ul>
The next group of questions is going to ask you about clinical in thoroughly as possible. For any clinical information that you do	
Have you been diagnosed with an eating disorder? If so, please check which one(s).	<ul> <li>□ Anorexia Nervosa (AN)</li> <li>□ Bulimia Nervosa (BN)</li> <li>□ Binge Eating Disorder (BED)</li> <li>□ Atypical Anorexia Nervosa</li> <li>□ Avoidant/Restrictive Food Intake Disorder (ARFID)</li> <li>□ Other Specified Feeding or Eating Disorder (OSFED)</li> <li>□ Eating Disorder Not Otherwise Specified (EDNOS)</li> <li>□ I have never received a formal eating disorder diagnosis, but I suspect that I may have an eating disorder.</li> <li>□ I have never been diagnosed with, nor do I suspect, that I have an eating disorder.</li> </ul>

carefully and fill in the appropriate number. On how many of the past 28 days... Have you been deliberately trying to limit the amount ○ No days of food you eat to influence your shape or weight ○ 6-12 days (whether or not you have succeeded)? ○ 23-27 days Every day Have you gone for long periods of time (8 waking hours No days or more) without eating anything at all in order to 1-5 days influence your shape or weight? 6-12 days 23-27 days Every day Have you gone for long periods of time (8 waking hours No days or more) without eating anything at all for a reason other than influencing weight and shape? ○ 16-22 days ○ 23-27 days Every day Has thinking about food, eating, or calories made it No days very difficult to concentrate on things you are interested in (for example, working, following a conversation, or reading)? ○ 23-27 days Every day Have you had a definite fear that you might gain ○ No days weight? ○ 6-12 days ○ 23-27 days Every day Over the past 28 days, how many times have you eaten what other people would regard as an unusually large amount of food (given the circumstances)? ..... On how many of these times did you have a sense of having lost control over your eating (at the time that you were eating)? Over the past 28 days, how many times have you made yourself sick (vomit) as a means of controlling your shape or weight?

The following questions are concerned with the PAST FOUR WEEKS ONLY (28 days). Please read each question

Over the past 28 days, how many times have you exercised in a "driven" or "compulsive" way as a means of controlling your weight, shape, or amount of fat, or to burn off calories?	
Has your weight or shape influenced how you think about (judge) yourself as a person?	<ul><li>Not at all</li><li>Slightly</li><li>Moderately</li><li>Markedly</li></ul>
Of the selected diagnose(s), what is your current, PRIMARY eating disorder diagnosis? Please select one answer.	<ul> <li>Anorexia Nervosa (AN)</li> <li>Bulimia Nervosa (BN)</li> <li>Binge Eating Disorder (BED)</li> <li>Atypical Anorexia Nervosa</li> <li>Atypical Bulimia Nervosa</li> <li>Avoidant/Restrictive Food Intake Disorder (ARFID)</li> <li>Other Specified Feeding or Eating Disorder (OSFED)</li> <li>Not Listed (please specify below)</li> <li>I am recovered from an eating disorder</li> </ul>
If you selected "not listed" for current eating disorder diagnosis, please type your diagnosis here.	
What was the age of onset, in years, of your eating disorder? Please type the age you were in years when your eating disorder first began.	
If you were given a formal eating disorder diagnosis, what age were you diagnosed? Please type the age that you were in years when you were DIAGNOSED with an eating disorder.	
Are you comfortable sharing your height and weight?	○ Yes ○ No
What is your current height in feet/ inches? Please specify units e.g., 5'2" = five feet and two inches tall.	
What is your current weight, in pounds (lb)?	
Weight stigma is defined as discrimination, stereotyping, or bias against someone based on their weight.  How much has weight stigma been a barrier to accessing	<ul> <li>Not a barrier</li> <li>Slightly a barrier</li> <li>Somewhat of a barrier/ as much a barrier as any other</li> <li>Moderately a barrier</li> </ul>
quality eating disorder treatment for you personally?	<ul> <li>Extreme barrier/ the most significant barrier to accessing treatment</li> </ul>
At the time of filling out this survey, are you currently in treatment for an eating disorder?	○ Yes ○ No

If you are currently in treatment for an eating disorder, please select your current level of care.	<ul> <li>Outpatient program</li> <li>Intensive outpatient program (IOP)</li> <li>Partial hospitalization program (PHP)</li> <li>Residential treatment</li> <li>Inpatient treatment</li> </ul>
Have you ever experienced a barrier to accessing treatment for your eating disorder?	<ul><li>Yes</li><li>No</li><li>Unsure</li></ul>
Have you ever had an anxiety disorder?  Some common anxiety disorders might be Generalized Anxiety Disorder (GAD), Obsessive-Compulsive Disorder (OCD), Post-Traumatic Stress Disorder (PTSD), or other disorders characterized by anxiety.	○ No ○ Yes ○ Unsure
Which anxiety disorder or disorders characterized by anxiety have you been diagnosed with?	Generalized Anxiety Disorder (GAD) Social Anxiety Disorder Panic Disorder Separation Anxiety Disorder Agoraphobia Specific Phobia Illness Anxiety Disorder Obsessive Compulsive Disorder (OCD) Post-traumatic stress disorder (PTSD) Other Anxiety Disorder (Not Listed) I have not been formally diagnosed with an anxiety disorder, but I frequently experience anxiety I have not been diagnosed with an anxiety disorder, and I do not suspect that I have an anxiety disorder.
If you selected "Other Anxiety Disorder (Not Listed)," please specify.	
Have you ever had a mood disorder?  Some examples of a mood disorder might be Major Depressive Disorder (MDD), Bipolar I or Bipolar II, Premenstrual Dysphoric Disorder (PMDD), or another disorder characterized by mood disturbances.	<ul><li>○ No</li><li>○ Yes</li><li>○ Unsure</li></ul>
Which Mood Disorder or Mood Disorders have you been diagnosed with?	<ul> <li>Major Depressive Disorder (MDD)</li> <li>□ Bipolar I</li> <li>□ Bipolar II</li> <li>□ Persistant Depressive Disorder (Dysthymia)</li> <li>□ Premenstrual Dysphoric Disorder (PMDD)</li> <li>□ Cyclothymic Disorder</li> <li>□ Disruptive Mood Dysregulation Disorder</li> <li>□ Other Mood Disorder (Not Listed)</li> <li>□ I have not been diagnosed with a mood disorder, but I suspect that I may have one.</li> <li>□ I have not been diagnosed with a mood disorder, and I do not suspect that I have one.</li> </ul>
If you selected "Other Mood Disorder (Not Listed)," please specify.	

Have you ever been diagnosed with a personality disorder?	<ul><li>○ No</li><li>○ Yes</li><li>○ Unsure</li></ul>
Which personality disorder have you been diagnosed with?	<ul> <li>Borderline Personality Disorder (BPD)</li> <li>Dissociative Identity Disorder (DID)</li> <li>Not Listed</li> </ul>
If you selected "Not Listed" personality disorder, please describe.	
Which other commonly co-occurring psychiatric disorders have you been diagnosed with?	<ul> <li>Substance Use Disorder (SUD)</li> <li>Autism Spectrum Disorder (ASD)</li> <li>I haven't been diagnosed with any additional psychiatric disorder besides any that I already reported, if applicable.</li> <li>Other co-occurring psychiatric disorder (Not Listed)</li> </ul>
If you selected "Not Listed" co-occurring psychiatric disorder, please describe.	
Have you ever experienced suicidal ideation, or engaged in a suicide attempt or nonsuicidal self-injury?	○ Yes ○ No
Which of the following have you experienced?	<ul> <li>☐ Attempted Suicide</li> <li>☐ Experienced Suicidal Thoughts or Suicidal Ideation</li> <li>☐ Non-Suicidal Self-Injury (NSSI; e.g, self-harm without suicidal intent)</li> <li>☐ Other</li> </ul>
If you ever feel that you cannot keep yourself safe, please call the 1-800-273-8255	ne number to the National Suicide Prevention Lifeline:
What other diagnoses have you been given, if any (e.g., ADHD, etc.)? Please list them.	
You are more than half way done! Thank you for taking the time how important your responses are to helping us understand barr	
The next set of questions is going to ask you about your health i insurance information to the best of your ability.	nsurance. Please do your best to fill out health
At the time that you experienced the barrier to accessing treatment, do you currently/did you have health insurance?	○ Yes ○ No

At the time that you experienced a barrier to accessing treatment, how do/how did you pay for your health insurance?  Please select all that apply.	<ul> <li>□ Employer pays health insurance in full</li> <li>□ Employer pays health insurance in part and I pay the rest</li> <li>□ I pay out of pocket in full</li> <li>□ I pay out of pocket and submit to my out of network benefits</li> <li>□ Government-funded healthcare</li> <li>□ I am on my parent/guardian's healthcare plan</li> <li>□ Other</li> </ul>
If you selected "other" for how you pay for health insurance, please describe how you pay for services.	
What insurance do you have, or did you have, at the time that you experienced difficulty accessing eating disorder treatment? If you have never had health insurance, please leave this question blank.	
To your knowledge, are there any levels of care that your health insurance does NOT cover?	<ul><li>Yes</li><li>No</li><li>Unsure</li></ul>
Some examples of "levels of care," are outpatient therapy, outpatient nutrition/dietitian, intensive-outpatient program, partial hospitalization program, or residential.	
Which level(s) of care does your health insurance not cover? Please specify.	<ul> <li>□ Outpatient programs</li> <li>□ Intensive outpatient programs (IOP)</li> <li>□ Partial hospitalization programs (PHP)</li> <li>□ Residential treatment</li> <li>□ Inpatient treatment</li> </ul>
What is your out-of-pocket maximum for in-network providers?	
You can find this information in your Explanation of Benefits (EOB) either on your insurance's website, on the back of your insurance card, or in a pamphlet that was mailed with your insurance information.	
What is your deductible for in-network care?	
You can find this information in your Explanation of Benefits (EOB) either on your insurance's website, on the back of your insurance card, or in a pamphlet that was mailed with your insurance information.	
If eating disorder providers are not in network, what is your out of pocket maximum for out-of-network care?	
You can find this information in your Explanation of Benefits (EOB) either on your insurance's website, on the back of your insurance card, or in a pamphlet that was mailed with your insurance information.	

If eating disorder providers are not in network, what is your deductible for out-of-network care?	
You can find this information in your Explanation of Benefits (EOB) either on your insurance's website, on the back of your insurance card, or in a pamphlet that was mailed with your insurance information.	
How much have you paid out of pocket for eating disorder treatment in the past 12 months? Estimates are acceptable.	
How much have you paid out of pocket for eating disorder treatment in your lifetime? An estimate is acceptable.	
What steps have you taken to afford treatment? Please check all that apply.	<ul> <li>□ Worked overtime or a second job</li> <li>□ Took out a second mortgage</li> <li>□ Sold personal belongings</li> <li>□ Took out personal loans</li> <li>□ Stopped paying student loans</li> <li>□ Accrued credit card debt</li> <li>□ Arranged a payment plan or sliding scale rate wit a provider</li> <li>□ Other</li> </ul>
If you selected "other" for steps taken to afford eating disorder treatment or would like to elaborate on your selection, please do so below.	
The following items will ask you about your experiences seeking questions as thoroughly as you can.	ing eating disorder treatment. Please answer these
Have you ever sought treatment for an eating disorder?	
Have you ever received specialized treatment for an eating disorder?	○ Yes ○ No
Do you consider yourself to either be in recovery or fully recovered from an eating disorder?	○ Yes ○ No
How many treatment episodes have you had in your lifetime? In other words, how many distinct times have you been in a treatment in your lifetime?	
A "treatment episode" would be best defined by the number of times you have admitted to any kind of treatment and/or started with a new treatment team.	
In total, how long would you estimate that you have spent in treatment in weeks?	
*There are 52 weeks in one year. If you've been in treatment for multiple years, please feel free to report your time spent in treatment in years.	

Which levels of care have you received treatment at? Please check all that apply.	<ul> <li>☐ Outpatient Therapy</li> <li>☐ Intensive outpatient program (IOP)</li> <li>☐ Partial hospitalization program (PHP)</li> <li>☐ Residential</li> <li>☐ Inpatient</li> <li>☐ Outpatient Nutrition/Dietitian</li> </ul>
Have your providers coordinated together (with your permission) about your care by sharing notes and transferring care smoothly?	<ul><li>○ Always</li><li>○ Sometimes</li><li>○ Never</li></ul>
Have you had negative experiences with treatment due to unethical or negligent treatment (does not include personal preferences or dislikes)?	○ Yes ○ No
A negative experience might include non-responsiveness to crisis, inappropriate behavior or comments, or deviance from evidence-based treatment.	
If you stated that you have had negative experiences related to treatment quality, please explain here.	
Have you been recommended for a level of care that you later realized was inappropriate and potentially financially motivated for the person who recommended it?	○ Yes ○ No
If you stated that you feel that you were inappropriately recommended for a higher level of care, please explain.	
Have you ever received unhelpful or damaging comments or care from non-Eating Disorder providers? (e.g. primary care or other providers)	○ Yes ○ No
If you answered that you have received a damaging comment from a non-Eating Disorder provider, please explain the comment that was made.	
You are almost done with the survey! We appreciate your continuil take an inventory of the number of diagnostic, treatment, ac disorder care that you may have experienced. Please complete selecting all choices that apply to you.	ccess, and insurance-related barriers to eating
What diagnostic barriers to eating disorder treatment have you experienced? Please check all that apply.	<ul> <li>□ I wasn't diagnosed with an ED until it was much more entrenched and harder to treat.</li> <li>□ People discouraged me from seeking treatment because I "didn't seem sick enough."</li> <li>□ My doctors prescribed weight loss or diet changes instead of recognizing that I had a mental health issue.</li> <li>□ I was misdiagnosed with a physical illness instead of an eating disorder.</li> </ul>

What treatment quality barriers to eating disorder care have you experienced? Please check all that apply to you.	<ul> <li>□ Discharged from higher level of care without step down care.</li> <li>□ I was recommended for treatment my insurance didn't end up paying for.</li> <li>□ When I moved from one provider to another, no notes were shared and I had to start from scratch.</li> <li>□ My family or loved ones were available to be involved but were not included.</li> <li>□ The treatment I received was not considerate of my race, gender, sexuality, religion or culture.</li> <li>□ The treatment I received was focused exclusively on weight and not any underlying issues.</li> <li>□ The treatment I received only focused on my ED and did not address my other relevant diagnoses.</li> </ul>
What eating disorder treatment barriers related to access have you experienced? Please check all that apply to you.	<ul> <li>Not eligible for insurance.</li> <li>□ Bias in the medical community against people like me.</li> <li>□ Bias in the ED community against people like me.</li> <li>□ No ED providers in my network.</li> <li>□ No ED providers near me.</li> <li>□ No treatment centers in-state.</li> <li>□ The best ED providers do not accept any insurance.</li> <li>□ Other</li> </ul>
Please describe the eating disorder treatment barrier related to access that you experienced.	
What insurance-related barriers to eating disorder treatment have you encountered? Please check all that apply.	<ul> <li>□ The right level of care is or was not covered by my insurance.</li> <li>□ I can't/couldn't figure out my insurance.</li> <li>□ I can't/ couldn't figure out how to file an appeal.</li> <li>□ My appeal was denied.</li> <li>□ My plan limits the number of visits I could have.</li> <li>□ Denied the recommended level of care.</li> <li>□ Prematurely discharged from the right level of care.</li> <li>□ I cannot/ couldn't afford my out of pocket costs even though my insurance "covers" the treatment I need.</li> <li>□ My insurance ended coverage before my team/myself was ready</li> <li>□ I was deemed not medically sick enough to receive the level of care I needed</li> </ul>
Did the barrier(s) to treatment occur in the past, or are the selected barrier(s) currently preventing access to treatment? Select all that apply.	☐ The barrier to treatment was in the past ☐ The barrier to treatment is current ☐ I have never experienced a barrier to accessing eating disorder treatment
Did you fill this survey out on behalf of yourself or on behalf of someone else?	<ul><li>☐ Myself</li><li>☐ My child or dependent</li><li>☐ My spouse</li><li>☐ Other</li></ul>
If you selected "other" for who is having trouble accessing treatment, please specify below:	

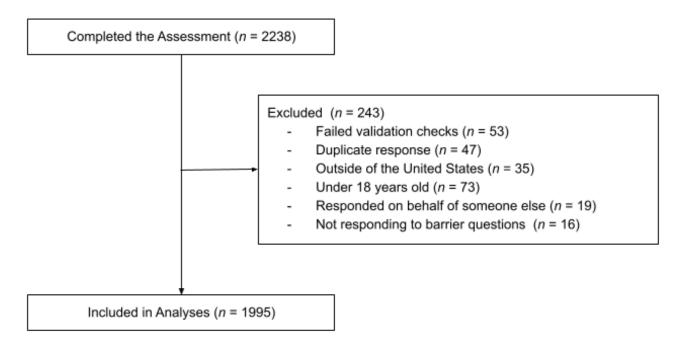
individuals with eating disorders. If you're interested in partici new tab on your browser: http://www.louisvilleeatlab.com/	, , , , , , , , , , , , , , , , , , , ,
Would you like to participate in a research study through the EAT Lab to better understand how treatment barriers relate to eating disorder pathology?	Yes     No     No
If you would like the EAT Lab to contact you to participate in research studies through the University of Louisville, please provide your email address.	
If you are eligible to participate in a research study at the EAT Lab, may the EAT Lab use coded data from this survey to better understand how treatment barriers relate to eating pathology?	Yes     No
If the barrier(s) to accessing eating disorder treatment occurred in the past, are you interested in having someone from Project HEAL contact you to potentially share your story publicly?	○ Yes ○ No
Link to Project HEAL Treatment Access Application for CURREN https://www.theprojectheal.org/apply-for-support	NT Barrier:

Link to Optional Project HEAL Contact form for PAST Barrier to Treatment: https://docs.google.com/forms/d/e/1FAIpQLSc7q\_NhqfGGFsPwLNfOAEMU8Tx5cIkMOufqLD3CiLWIhIx2rQ/viewform



03/25/2023 12:48pm

## Consort Diagram of Final Analytic Sample from Treatment Access Climate Survey



## Disparities in Mean Number of Barriers Across Demographics

Barrier Mean SD t or F

	Mean	SD	<i>t</i> or <i>F</i>	р
Sexual Orientation			-3.90	<.001
Heterosexual	8	5		
Sexual Minority	9	6		
Race			1.09	.36
American Indian or Alaskan Native &	7	5		
Native Hawaiian or Pacific Islander				
Asian or South Asian	8	6		
Black or African American	8	5		
Caucasian or White	9	5		
Other	10	6		
Multiple Races	9	6		
Ethnicity			50	.62
Hispanic	8	6		
Not Hispanic	9	5		
Gender Identity			3.90	.004
Cisgender Man	7	5		
Cisgender Woman	9	5		
Transgender Man	9	5		
Transgender Woman	9	7		
Gender Non-Binary	10	6		
Education Level			.03	.99
Some High School or High School	9	5		
Degree				
Some College or College Degree	9	6		
Masters Degree	9	5		
Doctoral Degree	9	5		
Employment Status			8.84	<.001
Part Time Employment	9	5		
Full Time Employment	8	5		
Unemployed	10	5		
Household Income			7.00	<.001
At or below \$70,000	9	5		
Above \$70,000	8	5		
Disability Status			-6.88	<.001
Did Not Report Disability	8	5		
Reported Disability	10	6		
Employment Urbanicity			.06	.94
Urban	9	6		
Suburban	9	5		
Rural	9	6		
Self-report ED diagnosis			19.17	<.001
Anorexia Nervosa	10	6		
Bulimia Nervosa	10	5		
Binge Eating Disorder	7	5		
Other Specified Feeding and Eating Disorder	10	5		

Avoidant or Restrictive Food Intake Disorder	7	5	
Recovered	7	5	

	Endorsed Barrier			
	n	%	X <sup>2</sup>	р
Lifetime Financial Barriers				•
Sexual Orientation			.27	.61
Race			1.74	.88
Ethnicity			.60	.44
Gender			7.30	.12
Education Level			1.54	.67
<b>Employment Status</b>			13.02	.001
Full-time vs. Unemployed <sup>a</sup>			12.78	<.001
Full-time	729	80		
Unemployed	192	91		
Part-time vs. Unemployed <sup>a</sup>			9.77	.002
Part-time	243	80		
Unemployed	192	91		
Household Income			44.61	<.001
<\$70,000	964	86		
≥\$70,000	505	74		
Disability Status			4.70	.03
Area of Living			2.32	.31
Self-Report Primary Eating Disorder Diagnosis			42.40	<.001
AN vs. ARFID <sup>b</sup>			9.19	.002
AN	516	85		
ARFID	71	73		
AN vs. Recovered <sup>b</sup>			24.37	<.001
AN	516	85		
Recovered	311	73		
BN vs. ARFID <sup>b</sup>			10.36	.001
BN	154	89		
ARFID	71	73		
BN vs. Recovered <sup>b</sup>			17.02	<.001
BN	154	89		
Recovered	311	73		
OSFED vs. Recovered <sup>b</sup>			18.53	<.001
OSFED	345	85		
Recovered	311	73		
Geographic Barriers				4.5
Sexual Orientation			.57	.45
Race			3.87	.57
Ethnicity			.09	.77
Gender Lavel			2.46	.78
Education Level			10.61	.01
High School Education vs. Master's Degree <sup>c</sup>	70	40	9.57	.002
High School Education	72	49		
Master's Degree	156	34	0.74	26
Employment Status			2.71	.26
Household Income	400	42	17.10	<.001
<\$70,000 >\$70,000	483	43 33		
≥\$70,000	229	33	1 10	22
Disability Status			1.48 <b>53.70</b>	.22 <b>&lt;.001</b>
Area of Living p=.016				
Suburban vs. Rural <sup>d</sup>			26.25	<.001

Suburban	423	40		
Rural	131	59		
Urban vs. Rural <sup>d</sup>	101	00	53.40	<.001
Urban	223	32	33.40	1.001
Rural	131	59		
Suburban vs, Urban <sup>d</sup>	.0.	00	13.32	<.001
Suburban	423	40	10.02	1.001
Urban	223	32		
Self-Report Primary Eating Disorder Diagnosis		~_	31.74	<.001
AN vs. BED <sup>b</sup>			10.53	.001
AN	274	45		
BED	45	31		
BN vs. BED <sup>b</sup>			10.34	.001
BN	84	48		
BED	45	31		
AN vs. Recovered <sup>b</sup>			20.20	<.001
AN	274	45		
Recovered	134	31		
BN vs. Recovered <sup>b</sup>			15.11	<.001
BN	84	48		
Recovered	134	31		
Identification Barriers				
Sexual Orientation			13.32	<.001
Heterosexual	913	77		
Sexual Minority	686	84		
Race			7.76	.17
Ethnicity			.86	.36
Gender			5.18	.27
Education Level			2.82	.42
Employment Status			1.43	.49
Household Income			7.77	.005
<\$70,000	918	82		
≥\$70,000	526	77		
Disability Status	4000		8.26	.004
No Reported Disability	1262	79		
Reported Disability	337	85	4.00	40
Area of Living			4.26	.12
Self-Report Primary Eating Disorder Diagnosis			<b>29.32</b>	<.001
OSFED vs. AN <sup>b</sup>	358	00	12.84	<.001
OSFED AN	482	88 80		
	402	00	28.73	< 001
OSFED vs. Recovered <sup>b</sup> OSFED	358	88	20.13	<.001
Recovered	315	00 74		
Sociocultural Barriers	313	74		
Sexual Orientation			21.87	<.001
Heterosexual	813	69	21.07	٦.٥٥١
Sexual Minority	642	79		
Race	J-12	, ,	14.58	.01
Asian or South Asian vs. Caucasian or Whitee			7.39	.007
Asian or South Asian	35	92		.001
Caucasian or White	1254	72		
Ethnicity	,	_	.12	.73
Gender			14.72	.01
Transgender & Non-Binary vs. Cisgender <sup>f</sup>				
, ,			13.60	<.001

Transgender & Non-Binary	172	84		
Cisgender	1257	72	44.00	222
Education Level			14.99	.002
High School Education vs. Some College or College Degree <sup>c</sup>			9.22	.002
High School Education	125	85		
Some College or College Degree	968	74		
High School Education vs. Master's Degree <sup>c</sup>	000		12.36	<.001
High School Education	125	85		
Master's Degree	316	70		
High School Education vs. Doctoral Degree <sup>c</sup>			11.60	<.001
High School Education	125	85		
Doctoral Degree	46	65		
Employment Status			17.01	<.001
Full-time vs. Unemployed <sup>a</sup>	044	74	14.91	<.001
Full-time	641 177	71 84		
Unemployed  Part-time vs. Unemployed <sup>a</sup>	177	04	15.12	<.001
Part-time	207	69	13.12	<b>\.</b> 001
Unemployed	177	84		
Household Income		· ·	36.94	<.001
<\$70,000	875	79		
≥\$70,000	446	66		
Disability Status			38.47	<.001
No Reported Disability	1119	70		
Reported Disability	336	86	4 77	4.4
Area of Living			1.77	.41
Self-Report Primary Eating Disorder Diagnosis  AN vs. BN <sup>b</sup>			<b>99.59</b>	<.001
AN VS. BIN	407	68	20.18	<.001
BN	148	85		
AN vs. OSFED <sup>b</sup>	140	00	54.31	<.001
AN	407	68	0 1.0 1	.001
OSFED	356	88		
BN vs. Recovered <sup>b</sup>			31.87	<.001
BN	148	85		
Recovered	261	61		
BED vs. Recovered <sup>b</sup>	444	70	14.23	<.001
BED Beautiered	114	79		
Recovered OSFED vs. Recovered <sup>b</sup>	261	61	76.28	<.001
OSFED VS. Recovered OSFED	356	88	70.20	<.001
Recovered	261	61		
OSFED vs. ARFID <sup>b</sup>	201	01	18.89	<.001
OSFED	356	88		
ARFID	68	70		
Treatment Quality Barriers				
Sexual Orientation			8.28	.004
Heterosexual	752	63		
Sexual Minority	571	70	7.00	00
Race			7.36	.20
Ethnicity Gender			1.63 12.68	.20 .03
Education Level			.85	.03
Employment Status			5.63	.06
Household Income			9.32	.002
			J. <b>J</b>	.,,,,

<\$70,000	765	68		
≥\$70,000	421	61		
Disability Status			23.82	<.001
No Reported Disability	1020	64		
Reported Disability	303	77		
Area of Living			2.03	.36
Self-Report Primary Eating Disorder Diagnosis			41.75	<.001
AN vs. BED <sup>b</sup>			29.97	<.001
AN	448	74		
BED	75	51		
AN vs. ARFID <sup>b</sup>			12.59	<.001
AN	448	74		
ARFID	55	57		
AN vs. Recovered <sup>b</sup>			15.55	<.001
AN	448	74		
Recovered	267	63		
BN vs. BED <sup>b</sup>			13.04	<.001
BN	123	71		
BED	75	51		
BED vs. OSFED <sup>b</sup>			16.35	<.001
BED	75	51		
OSFED	282	70		

*Note.* Endorsement of each barrier group was coded as 0 = did not endorse and 1 = endorsed.

For gender under identification and financial, cisgender men and transgender men were combined, and cisgender women and transgender women were combined. Overall barrier significant results are bolded for ease of reading (Bonferroni correction p = .01). AN = Anorexia Nervosa; BN = Bulimia Nervosa; BED = Binge Eating Disorder; OSFED = Other Specified Feeding and Eating Disorder; ARFID = Avoidant/Restrictive Food Intake Disorder.

<sup>a</sup>Bonferroni corrected p = .016

<sup>b</sup>Bonferroni corrected p = .003

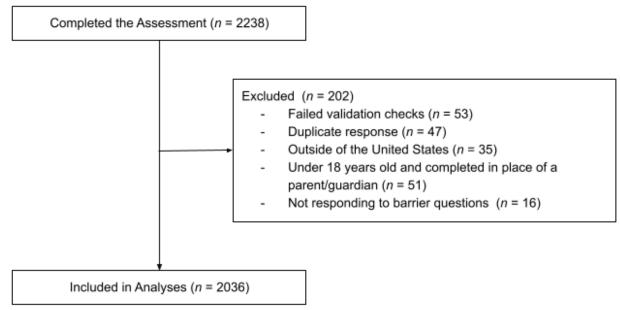
<sup>c</sup>Bonferroni corrected p = .008

<sup>d</sup>Bonferroni corrected p = .016

<sup>e</sup>Bonferroni corrected p = .01

<sup>f</sup>Bonferroni corrected p = .02

Consort Diagram of Final Analytic Sample from Treatment Access Climate Survey including Responses on Behalf of Someone Else



Disparities in Mean Number of Barriers Across Demographics Including Responses on Behalf of Someone Else

Mean   SD   tor F   p		Barrie	r		
Heterosexual   Second Minority   Second Minori		Mean	SD	t or F	р
Sexual Minority   9   6	Sexual Orientation			-4.17	<.001
Race         1.21         .30           American Indian or Alaskan Native & Native Hawaiian or Pacific Islander         7         5           Asian or South Asian         7         6           Black or African American         8         5           Caucasian or White         9         5           Other         10         6           Multiple Races         9         6           Ethnicity        33         .74           Hispanic         8         6           Not Hispanic         9         5           Gender Identity        33         .74           Cisgender Wan         7         5           Cisgender Woman         9         5           Transgender Woman         9         5           Transgender Woman         9         7           Gender Non-Binary         10         6           Education Level         4.46         .71           Some High School or High School         8         5           Degree         9         5           Some College or College Degree         9         5           Masters Degree         9         5           Full Time Employment         9	Heterosexual	8	5		
American Indian or Alaskan Native & Native Hawaiian or Pacific Islander         7         5           Asian or South Asian         7         6           Black or African American         8         5           Caucasian or White         9         5           Other         10         6           Multiple Races         9         6           Ethnicity        33         .74           Hispanic         8         6           Not Hispanic         9         5           Kender Identity         4.15         .002           Cisgender Man         7         5           Cisgender Woman         9         5           Transgender Woman         9         5           Gender Non-Binary         10         6           Some High School or High School         8         5           Degree         9         5           Some College or College Degree         9         5           Masters Degree         9         5           Employment Status         8         5           Part Time Employment         9         5           Full Time Employment         9         5           Unemployed         10	Sexual Minority	9	6		
Native Hawailian or Pacific Islander	Race			1.21	.30
Asian or South Asian       7       6         Black or African American       8       5         Caucasian or White       9       5         Other       10       6         Multiple Races       9       6         Ethnicity      33       .74         Hispanic       8       6         Not Hispanic       9       5         Gender Identity       4.15       .002         Cisgender Man       7       5         Cisgender Woman       9       5         Cransgender Woman       9       5         Gender Non-Binary       10       6         Education Level       .46       .71         Some College or College Degree       9       5         Masters Degree       9       5         Some College or College Degree       9       5         Masters Degree       9       5         Doctoral Degree       9       5         Employment Status       8       5         Unemployed       10       5         Household Income       7.07       <.001	American Indian or Alaskan Native &	7	5		
Black or African American   Sample   Sample   Caucasian or White   9   5	Native Hawaiian or Pacific Islander				
Caucasian or White       9       5         Other       10       6         Multiple Races       9       6         Ethnicity      33       .74         Hispanic       8       6         Not Hispanic       9       5         Gender Identity       4.15       .002         Cisgender Man       7       5         Cisgender Woman       9       5         Transgender Woman       9       7         Gender Non-Binary       10       6         Education Level       .46       .71         Some High School or High School       8       5         Degree       9       5         Some College or College Degree       9       5         Masters Degree       9       5         Employment Status       8.30       <.001	Asian or South Asian	7	6		
Other         10         6           Multiple Races         9         6           Ethnicity        33         .74           Hispanic         8         6        33         .74           Hispanic         8         6        33         .74           Hispanic         9         5	Black or African American	8	5		
Multiple Races         9         6           Ethnicity        33         .74           Hispanic         8         6           Not Hispanic         9         5           Gender Identity         4.15         .002           Cisgender Man         7         5           Cisgender Woman         9         5           Transgender Woman         9         7           Gender Non-Binary         10         6           Education Level         .46         .71           Some High School or High School         8         5           Degree         9         5           Some College Or College Degree         9         5           Masters Degree         9         5           Doctoral Degree         9         5           Employment Status         8         5           Full Time Employment         9         5           Full Time Employment         9         5           Household Income         7         7         001           At or below \$70,000         9         5         5           Disability Status         -         6         9           Reployment Urbanicity	Caucasian or White	9	5		
Ethnicity        33         .74           Hispanic         8         6           Not Hispanic         9         5           Gender Identity         4.15         .002           Cisgender Man         7         5           Cisgender Woman         9         5           Transgender Woman         9         7           Gender Non-Binary         10         6           Education Level         .46         .71           Some College or College Degree         9         5           Some College or College Degree         9         5           Masters Degree         9         5           Doctoral Degree         9         5           Employment Status         8.30         <.001	Other	10	6		
Hispanic   8	Multiple Races	9	6		
Not Hispanic         9         5           Gender Identity         4.15         .002           Cisgender Man         7         5           Cisgender Woman         9         5           Transgender Woman         9         7           Gender Non-Binary         10         6           Education Level         .46         .71           Some High School or High School         8         5            Degree         9         5             Some College or College Degree         9         5              Some Degree         9         5	Ethnicity			33	.74
Gender Identity       4.15       .002         Cisgender Man       7       5         Cisgender Woman       9       5         Transgender Man       9       5         Transgender Woman       9       7         Gender Non-Binary       10       6         Education Level       .46       .71         Some High School or High School       8       5         Degree       9       5         Some College or College Degree       9       5         Masters Degree       9       5         Doctoral Degree       9       5         Employment Status       8.30       <.001	Hispanic	8	6		
Cisgender Man       7       5         Cisgender Woman       9       5         Transgender Man       9       5         Transgender Woman       9       7         Gender Non-Binary       10       6         Education Level       .46       .71         Some High School or High School       8       5         Degree       9       5         Some College or College Degree       9       5         Masters Degree       9       5         Doctoral Degree       9       5         Employment Status       8.30       <.001	Not Hispanic	9	5		
Cisgender Woman       9       5         Transgender Moman       9       7         Gender Non-Binary       10       6         Education Level       .46       .71         Some High School or High School       8       5         Degree       9       5         Some College or College Degree       9       5         Masters Degree       9       5         Doctoral Degree       9       5         Employment Status       8.30       <.001	Gender Identity			4.15	.002
Transgender Man         9         5           Transgender Woman         9         7           Gender Non-Binary         10         6           Education Level         .46         .71           Some High School or High School         8         5           Degree         .20         .20           Some College or College Degree         9         5           Masters Degree         9         5           Doctoral Degree         9         5           Employment Status         8.30         <.001	Cisgender Man	7	5		
Transgender Woman         9         7           Gender Non-Binary         10         6           Education Level         .46         .71           Some High School or High School         8         5           Degree         9         5           Some College or College Degree         9         5           Masters Degree         9         5           Doctoral Degree         9         5           Employment Status         8.30         <.001	Cisgender Woman	9	5		
Gender Non-Binary       10       6         Education Level       .46       .71         Some High School or High School Degree       8       5         Some College or College Degree       9       5         Masters Degree       9       5         Doctoral Degree       9       5         Employment Status       8.30       <.001	Transgender Man	9	5		
Education Level       .46       .71         Some High School or High School Degree       8       5         Some College or College Degree       9       5         Masters Degree       9       5         Doctoral Degree       9       5         Employment Status       8.30       <.001	Transgender Woman	9	7		
Education Level       .46       .71         Some High School or High School Degree       8       5         Some College or College Degree       9       5         Masters Degree       9       5         Doctoral Degree       9       5         Employment Status       8.30       <.001	Gender Non-Binary	10	6		
Degree   Some College or College Degree   9   5				.46	.71
Degree   Some College or College Degree   9   5	Some High School or High School	8	5		
Masters Degree       9       5         Doctoral Degree       9       5         Employment Status       8.30       <.001					
Doctoral Degree         9         5           Employment Status         8.30         <.001	Some College or College Degree	9	5		
Employment Status       8.30       <.001	Masters Degree	9	5		
Part Time Employment       9       5         Full Time Employment       8       5         Unemployed       10       5         Household Income       7.07       <.001	Doctoral Degree	9	5		
Full Time Employment       8       5         Unemployed       10       5         Household Income       7.07       <.001	Employment Status			8.30	<.001
Full Time Employment       8       5         Unemployed       10       5         Household Income       7.07       <.001	Part Time Employment	9	5		
Unemployed       10       5         Household Income       7.07       <.001         At or below \$70,000       9       5         Above \$70,000       8       5         Disability Status       -6.97       <.001         Did Not Report Disability       8       5         Reported Disability       10       6         Employment Urbanicity       .08       .92         Urban       9       6         Suburban       9       5         Rural       9       6         Self-report ED diagnosis       19.29       <.001         Anorexia Nervosa       10       6         Bullimia Nervosa       9       5	Full Time Employment	8	5		
Household Income       7.07       <.001	· -	10	5		
Above \$70,000         8         5           Disability Status         -6.97         <.001           Did Not Report Disability         8         5           Reported Disability         10         6           Employment Urbanicity         .08         .92           Urban         9         6           Suburban         9         5           Rural         9         6           Self-report ED diagnosis         19.29         <.001				7.07	<.001
Above \$70,000         8         5           Disability Status         -6.97         <.001           Did Not Report Disability         8         5           Reported Disability         10         6           Employment Urbanicity         .08         .92           Urban         9         6           Suburban         9         5           Rural         9         6           Self-report ED diagnosis         19.29         <.001	At or below \$70,000	9	5		
Did Not Report Disability         8         5           Reported Disability         10         6           Employment Urbanicity         .08         .92           Urban         9         6           Suburban         9         5           Rural         9         6           Self-report ED diagnosis         19.29         <.001	Above \$70,000	8	5		
Reported Disability       10       6         Employment Urbanicity       .08       .92         Urban       9       6         Suburban       9       5         Rural       9       6         Self-report ED diagnosis       19.29       <.001         Anorexia Nervosa       10       6         Bulimia Nervosa       9       5	Disability Status			-6.97	<.001
Employment Urbanicity       .08       .92         Urban       9       6         Suburban       9       5         Rural       9       6         Self-report ED diagnosis       19.29       <.001	Did Not Report Disability	8	5		
Employment Urbanicity       .08       .92         Urban       9       6         Suburban       9       5         Rural       9       6         Self-report ED diagnosis       19.29       <.001	Reported Disability	10	6		
Suburban       9       5         Rural       9       6         Self-report ED diagnosis       19.29       <.001	Employment Urbanicity			.08	.92
Rural 9 6  Self-report ED diagnosis 19.29 <.001  Anorexia Nervosa 10 6  Bulimia Nervosa 9 5		9	6		
Self-report ED diagnosis19.29<.001Anorexia Nervosa106Bulimia Nervosa95	Suburban	9	5		
Self-report ED diagnosis19.29<.001Anorexia Nervosa106Bulimia Nervosa95	Rural	9	6		
Anorexia Nervosa 10 6 Bulimia Nervosa 9 5	Self-report ED diagnosis			19.29	<.001
Bulimia Nervosa 9 5	-	10	6		
	Bulimia Nervosa				
	Binge Eating Disorder	7	5		

Other Specified Feeding and Eating	10	5	
Disorder			
Avoidant or Restrictive Food Intake	7	5	
Disorder			
Recovered	7	5	

Table 4

Overall and specific differences in barrier endorsement across demographics including responses on behalf of someone else

		orsed rier		
	n	%	X <sup>2</sup>	р
Lifetime Financial Barriers				
Sexual Orientation			.58	.45
Race			4.12	.53
Ethnicity			1.07	.30
Gender			10.87	.03
Education Level			.80	.85
<b>Employment Status</b>			10.45	.005
Full-time vs. Unemployed <sup>a</sup>			10.10	.001
Full-time	732	80		
Unemployed	193	89		
Part-time vs. Unemployed <sup>a</sup>			8.09	.004
Part-time	245	80		
Unemployed	193	89		
Household Income			40.84	<.001
<\$70,000	973	86		
≥\$70,000	516	74		
Disability Status	0.0		4.62	.03
Area of Living			1.61	.45
Self-Report Primary Eating Disorder Diagnosis			41.46	<.001
AN vs. ARFIDb			9.88	.002
AN	525	86	0.00	.002
ARFID	73	73		
AN vs. Recovered <sup>b</sup>	, 0	, 0	25.81	<.001
AN	525	86	20.01	1.001
Recovered	313	73		
BN vs. Recovered <sup>b</sup>	010	, 0	13.75	<.001
BN	156	87	10.70	١.٥٥١
Recovered	313	73		
OSFED vs. Recovered <sup>b</sup>	010	7.5	18.81	<.001
OSFED OSFED	347	85	10.01	٧.00 ١
Recovered	313	73		
Geographic Barriers	313	73		
Sexual Orientation			.54	.46
Race			5.72	.34
Ethnicity			.02	.90
Gender			2.74	.60
Education Level			6.82	.00
			2.53	.28
Employment Status Household Income			2.53 <b>14.65</b>	.∠o <.001
	400	42	14.05	<b>\.</b> 001
<\$70,000 ≥\$70,000	488 238	43 34		
	230	34	1.16	20
Disability Status			1.16 <b>53.90</b>	.28
Area of Living				<.001
Suburban vs. Urban	121	40	12.23	<.001
Suburban	431	40		
Urban	226	32	07.00	- 001
Suburban vs. Rural <sup>c</sup>			27.69	<.001

	10.1	10		
Suburban	431	40		
Rural	135	59		
Urban vs. Rural <sup>c</sup>			53.82	<.001
Urban	226	32		
Rural	135	59		
Self-Report Primary Eating Disorder Diagnosis			29.62	<.001
AN vs. BED <sup>b</sup>			10.63	.001
AN	280	46	10.00	.001
BED	46	31		
	40	31	40.04	. 004
AN vs. Recovered <sup>b</sup>			19.91	<.001
AN	280	46		
Recovered	137	32		
BN vs. Recovered <sup>b</sup>			12.04	<.001
BN	84	47		
Recovered	137	32		
Identification Barriers				
Sexual Orientation			14.56	<.001
Heterosexual	931	77	14.00	٦.001
Sexual Minority	694	84	2.00	4.0
Race			9.20	.10
Ethnicity			.84	.36
Gender			5.30	.26
Education Level			3.34	.34
Employment Status			1.61	.45
Household Income			6.37	.012
Disability Status			8.46	.004
No Reported Disability	1284	79	0.40	.004
Reported Disability	341	85	0.00	00
Area of Living			3.08	.22
Self-Report Primary Eating Disorder Diagnosis			30.48	<.001
OSFED vs. AN <sup>b</sup>			13.18	<.001
OSFED	362	89		
AN	492	80		
OSFED vs. Recovered <sup>b</sup>			29.86	<.001
OSFED	362	89		
Recovered	318	74		
Sociocultural Barriers	010	7 7		
			22.04	~ 004
Sexual Orientation	000	00	23.91	<.001
Heterosexual	829	69		
Sexual Minority	650	79		
Race			13.97	.02
Ethnicity			.19	.67
Gender			14.35	.006
Transgender & Non-Binary vs. Cisgenderd			13.92	<.001
Transgender & Non-Binary	174	84		
Cisgender	1278	72		
Education Level	1270	12	12.04	007
			12.04	.007
High School Education vs. Master's Degree	40=		9.70	.002
High School Education	137	83		
Master's Degree	040	70		
	318			005
High School Education vs. Doctoral Degree	318		8.00	.005
		83	8.00	.005
High School Education	137	83 66	8.00	.005
High School Education Doctoral Degree		83 66		
High School Education Doctoral Degree Employment Status	137		16.01	<.001
High School Education Doctoral Degree	137			

Unampleyed	179	84		
Unemployed  Part-time vs. Unemployed	179	04	13.68	<.001
Part-time	211	69	13.00	<.00 i
Unemployed	179	84		
Household Income	179	04	37.68	<.001
<\$70,000	887	79	37.00	<b>\.001</b>
≥\$70,000 ≥\$70,000	457	66		
Disability Status	407	00	39.38	<.001
No Reported Disability	1139	70	00.00	1.001
Reported Disability	340	86		
Area of Living	040	00	1.56	.46
Self-Report Primary Eating Disorder Diagnosis			101.92	<.001
AN vs. BNb			21.52	<.001
AN	414	68	21.02	.00.
BN	154	86		
AN vs. OSFED <sup>b</sup>		00	54.16	<.001
AN	414	68		
OSFED	359	88		
BN vs. Recovered <sup>b</sup>			33.98	<.001
BN	154	86		
Recovered	264	62		
BED vs. Recovered <sup>b</sup>			14.72	<.001
BED	116	79		
Recovered	264	62		
OSFED vs. Recovered <sup>b</sup>	-		76.89	<.001
OSFED	359	88		
Recovered	264	62		
BN vs. ARFID <sup>b</sup>			10.87	<.001
BN	154	86		
ARFID	69	69		
OSFED vs. ARFID <sup>b</sup>			21.83	<.001
OSFED	359	88		
ARFID	69	69		
Treatment Quality Barriers				
Sexual Orientation			8.534	.001
Heterosexual	759	63		
Sexual Minority	571	69		
Race			9.36	.10
Ethnicity			1.28	.26
Gender			11.84	.02
Education Level			.56	.91
Employment Status			4.69	.10
Household Income			7.75	.005
<\$70,000	771	68		
≥\$70,000	431	62		
Disability Status			22.17	<.001
No Reported Disability	1036	63		
Reported Disability	304	76	,	
Area of Living			1.77	.41
Self-Report Primary Eating Disorder Diagnosis			42.95	<.001
AN vs. BED <sup>b</sup>			31.93	<.001
AN	455	74		
BED	75	50		
AN vs. ARFID <sup>b</sup>	4		12.40	<.001
AN	455	74		
ARFID	57	57		

AN vs. Recovered <sup>b</sup>			15.86	<.001
AN	455	74		
Recovered	269	63		
BN vs. BED <sup>b</sup>			12.49	<.001
BN	125	70		
BED	75	50		
BED vs. OSFED <sup>b</sup>			17.69	<.001
BED	75	50		
OSFED	284	70		

*Note.* Endorsement of each barrier group was coded as 0 = did not endorse and 1 = endorsed.

For gender under identification and financial, cisgender men and transgender men were combined, and cisgender women and transgender women were combined. Overall barrier significant results are bolded for ease of reading (Bonferroni correction p = .01). AN = Anorexia Nervosa; BN = Bulimia Nervosa; BED = Binge Eating Disorder; OSFED = Other Specified Feeding and Eating Disorder; ARFID = Avoidant/Restrictive Food Intake Disorder.

<sup>&</sup>lt;sup>a</sup>Bonferroni corrected p = .016

<sup>&</sup>lt;sup>b</sup>Bonferroni corrected p = .003

<sup>&</sup>lt;sup>c</sup>Bonferroni corrected p = .016

<sup>&</sup>lt;sup>d</sup>Bonferroni corrected p = .02

Table 5.

Relations between Barriers and ED Symptoms, Illness Trajectory, and BMI including Responses on Behalf of Someone Else

	Endorsed		Not Endorsed			
	М	SD	М	SD	t	р
Lifetime Financial Barriers						
Age of Eating Disorder Onset	14	5	14	4	1.11	.27
Age of Eating Disorder Diagnosis	20	7	21	7	-0.85	.40
Eating Disorder Treatment Delay	7	7	6	7	-1.29	.20
Eating Disorder Symptoms	3	2	3	2	-56.00	<.001
BMI	25	9	25	9	.56	.57
Geographical Barriers						
Age of Eating Disorder Onset	14	5	14	5	36	.72
Age of Eating Disorder Diagnosis	21	7	21	7	.56	.57
Eating Disorder Treatment Delay	6	7	7	7	.85	.40
Eating Disorder Symptoms	3	2	3	2	-5.50	< .001
BMI	24	8	25	9	3.53	< .001
Identification Barriers						
Age of Eating Disorder Onset	14	5	15	5	4.30	< .001
Age of Eating Disorder Diagnosis	21	7	18	6	-7.45	< .001
Eating Disorder Treatment Delay	7	7	3	5	-11.38	< .001
Eating Disorder Symptoms	3	2	3	2	-4.27	< .001
BMI	25	9	22	6	-8.00	< .001
Sociocultural Barriers						
Age of Eating Disorder Onset	14	5	15	5	4.39	< .001
Age of Eating Disorder Diagnosis	21	7	20	7	-1.91	.06
Eating Disorder Treatment Delay	7	7	5	6	-5.02	< .001
Eating Disorder Symptoms	3	2	2	2	-9.71	< .001
BMI	26	9	22	7	-8.67	< .001
Treatment Quality Barriers						
Age of Eating Disorder Onset	14	5	15	5	1.94	.05
Age of Eating Disorder Diagnosis	20	7	22	8	5.48	< .001
Eating Disorder Treatment Delay	6	7	8	9	3.45	< .001
Eating Disorder Symptoms	3	2	3	2	-3.32	< .001
BMI	24	8	25	9	1.94	.05