**Figure1.** Providers reporting they "agree" or "strongly agree" that they are confident they have the skills for care of suicidal ED patients, by provider type and study phase.

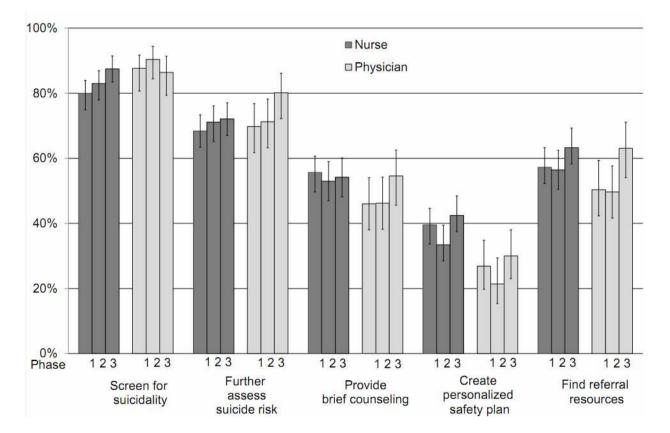


Figure 1 Legend. Bars represent 95% Confidence Intervals.

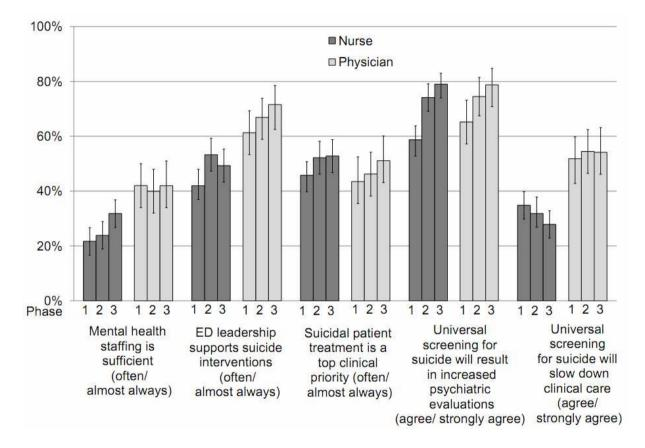
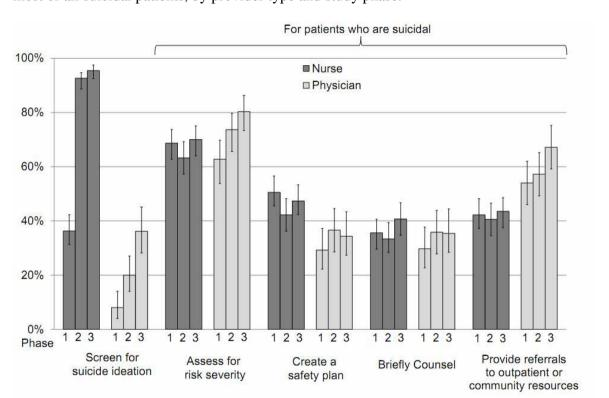


Figure 2. Providers' attitudes concerning care of suicidal ED patients, by provider type and study phase.

Figure 2 Legend. Bars represent 95% Confidence Intervals.



**Figure 3.** Proportion of providers who report "often" or "almost always" providing additional assessment or care to most or all suicidal patients, by provider type and study phase.

Figure 3 Legend. Bars represent 95% Confidence Intervals.

**Figure 4.**Providers reporting "often" or "almost always" asking suicidal patients if there are firearms at home for various patient scenarios, by provider type and study phase.

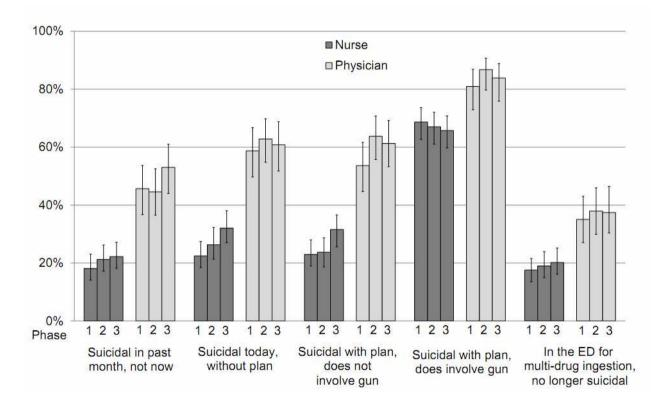


Figure 4 Legend. Bars represent 95% Confidence Intervals.