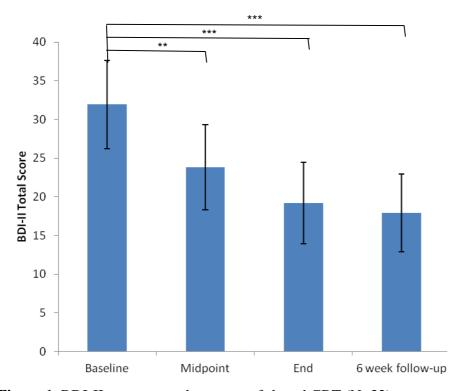
## **On-line Appendix**

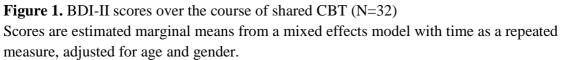
Variable	n	%
Age, mean and SD	40.3	14.8
Gender		
Male	6	18.8
Female	26	81.2
Employment Status		
Employed (full or part-time)	16	50.0
Retired or unemployed by choice	6	18.8
Unemployed for other reasons	9	28.2
Declined to answer	1	3.1
Any prior psychotherapy <sup>a</sup>	23	71.9
Prior CBT		
Individual	3	9.4
Group	3	9.4
On antidepressant	18	56.3
Baseline BDI-II Score, mean and SD	31.5	11.1
Baseline DAS-19 Score, mean and SD	72.8	18.1
Shared CBT sessions attended, mean and SD	10.2	2.7
Attended all 12 shared CBT sessions	15	46.9
% of shared CBT sessions with homework	85.0	N/A
partially or fully completed		

Table 1. Baseline characteristics, session attendance and homework completion for sharedCBT participants (N=32), presented as number, n, and percent unless otherwise specifiedBDI-II: Beck Depression Inventory,  $2^{nd}$  edition

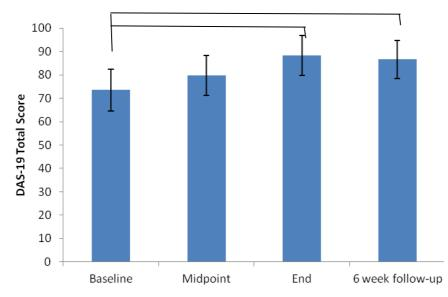
DAS-19: Dysfunctional Attitudes Scale – 19 item

<sup>a</sup>Includes CBT and other modalities of psychotherapy





Error bars are one standard error of the mean. BDI-II: Beck Depression Inventory,  $2^{nd}$  edition \*\*P < .05, \*\*\*P < .001



**Figure 2.** DAS-19 scores over the course of shared CBT (N=32) Scores are estimated marginal means from a mixed effects model with time as a repeated measure, adjusted for age and gender.

Error bars are one standard error of the mean. DAS-19: *Dysfunctional Attitudes Scale* – 19 item \*\*P < .05, \*\*\*P < .001